

# LIVE



WARNING Before playing this game, read the Xbox 360® Instruction Manual and any peripheral manuals for important safety and health information. Keep all manuals for future reference. For replacement manuals, see www.xbox.com/support or call Xbox Customer Support.

#### **Important Health Warning About Playing Video Games**

#### Photosensitive seizures

A very small percentage of people may experience a seizure when exposed to certain visual images, including flashing lights or patterns that may appear in video games. Even people who have no history of seizures or epilepsy may have an undiagnosed condition that can cause these "photosensitive epileptic seizures" while watching video games.

These seizures may have a variety of symptoms, including lightheadedness, altered vision, eye or face twitching, jerking or shaking of arms or legs, disorientation, confusion, or momentary loss of awareness. Seizures may also cause loss of consciousness or convulsions that can lead to injury from falling down or striking nearby objects.

Immediately stop playing and consult a doctor if you experience any of these symptoms. Parents should watch for or ask their children about the above symptoms—children and teenagers are more likely than adults to experience these seizures. The risk of photosensitive epileptic seizures may be reduced by taking the following precautions: Sit farther from the screen; use a smaller screen; play in a well-lit room; do not play when you are drowsy or fatigued.

If you or any of your relatives have a history of seizures or epilepsy, consult a doctor before playing.



# Cable of Contents

XBOX LIVE®	2
CONTROLS	3
ON FOOT CONTROLS	4
DRIVING CONTROLS	5
MAIN MENU	6
GAME SCREEN	8
EARNING RESPECT	10
DIVERSIONS	1 1
ACTIVITIES	1 1
TAKING CONTROL	13
NAVIGATING STILWATER	15
MAP ICONS	16
WARRANTY	21
Billy	

© 2008 THQ Inc. Developed by Volition, Inc. Saints Row uses the Havok<sup>™</sup> physics engine. © 1999-2007 Havok.com Inc. (and its Licensors). All rights reserved. See www.havok.com for details. Saints Row is powered by the SpeedTreeRT<sup>™</sup> foliage middleware solution. SpeedTreeRT ©2002-2006. SpeedTree™ and IDV™ (and associated logos) are registered trademarks and used under license from Interactive Data Visualization. Uses Bink Video. Copyright ©1997-2007 by RAD Game Tools, Inc. Saints Row 2, Volition, Inc., THQ and their respective logos are trademarks and/or registered trademarks of THQ Inc. All Rights Reserved. All other trademarks, logos and copyrights are property of their respective owners.

# Xbox LIVE®

PLAY ANYONE AND EVERYONE, ANYTIME, ANYWHERE ON XBOX LIVE®. BUILD YOUR PROFILE (YOUR GAMER CARD). CHAT WITH YOUR FRIENDS. DOWNLOAD CONTENT AT XBOX LIVE® MARKETPLACE. SEND AND RECEIVE VOICE AND VIDEO MESSAGES. GET CONNECTED AND JOIN THE REVOLUTION.

# CODDECTD6

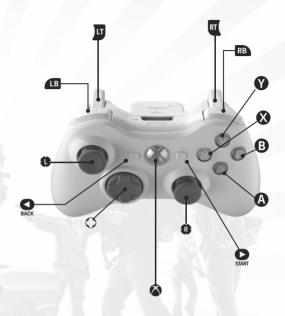
BEFORE YOU CAN USE XBOX LIVE®. CONNECT YOUR XBOX 360TM CONSOLE TO A HIGH-SPEED INTERNET CONNECTION AND SIGN UP TO BECOME AN XBOX LIVE® MEMBER. FOR MORE INFORMATION ABOUT CONNECTING. AND TO DETERMINE WHETHER XBOX LIVE® IS AVAILABLE IN YOUR REGION, GO TO WWW.XBOX.COM/LIVE.

# FAMILY SECCIDAS

THESE EASY AND FLEXIBLE TOOLS ENABLE PARENTS AND CAREGIVERS TO DECIDE WHICH GAMES YOUNG GAME PLAYERS CAN ACCESS BASED ON THE CONTENT RATING. FOR MORE INFORMATION, GO TO WWW.XBOX.COM/FAMILYSETTINGS.



# Controls





# On Foot Controls

Action	Button
Move / Select Weapon / (click) Crouch	8
CAMERA / (CLICK) FINE AIM	•
RECRUIT FOLLOWERS / (HOLD) DISMISS FOLLOWERS	ô
QUIT GAMEPLAY MODE	Q
TAUNT	<b>(</b>
COMPLIMENT	$\bigcirc$
RELOAD / (HOLD) PICK UP WEAPON / OBJECT	A
INVENTORY	ß
JUMP	8
ACTION / ENTER CAR	0
(TAP) THROW HUMAN SHIELD / (HOLD) HOLD Human Shield	LB
SPRINT	RB
SECONDARY ATTACK / KILL SHIELD	II
PRIMARY ATTACK	RT




# Driving Controls

Action	Button
STEER / SELECT WEAPON / (CLICK) NITROUS / HYDRAULICS	8
CAMERA / (CLICK) HORN	0
RECRUIT FOLLOWERS / (HOLD) DISMISS FOLLOWERS	ô
QUIT GAMEPLAY MODE	Q
CHANGE RADIO	(O / O)
Accelerate	A
Inventory	<b>B</b>
BRAKE / REVERSE	<b>&amp;</b>
ACTION / EXIT CAR	Ø
CRUISE CONTROL / (AIRCRAFT) RUDDER LEFT	LB
LOOK BEHIND / RESET CAMERA / (AIRCRAFT) RUDDER RIGHT	RB
HANDBRAKE / (HELICOPTER) ALT ATTACK	LT
PRIMARY ATTACK	RT



# Main Menu



### Dew Game


PREPARE FOR YOUR RETURN TO STILWATER. YOU START IN PRISON, BUT NO ONE STAYS IN THERE FOREVER, RIGHT?

### Load Game

LOAD A PREVIOUSLY SAVED GAME AND RETURN TO THE STREETS OF STILWATER TO CONTINUE YOUR REIGN OVER THE CITY.

# Multiplayer

SAINTS ROW™ 2 SUPPORTS COOPERATIVE
MULTIPLAYER VIA XBOX LIVE® OR SYSTEM LINK.
IN ADDITION, UP TO TWELVE PLAYERS CAN PLAY
AGAINST EACH OTHER IN COMPETITIVE MATCHES OVER
XBOX LIVE®.



#### Strong Arm

IN STRONG ARM, TWO TEAMS FIGHT FOR CONTROL OF THE NEIGHBORHOOD. TO WIN, EARN CASH TO BUY OUT THE NEIGHBORHOOD. CASH IS EARNED BY PARTICIPATING IN ACTIVITIES AND KILLING OPPONENTS. TAGGING SPOTS IN THE LEVEL OFFER BONUSES WHICH CAN TIP THE SCALES IN THE MATCH.

#### Ganasta Brawl

GANGSTA BRAWL IS A MODE IN WHICH THE GOAL
IS TO KILL AS MANY OF THE OPPOSING PLAYERS AS
YOU CAN. THE PLAYER OR TEAM WITH THE HIGHEST
SCORE AT THE END OF THE MATCH IS THE WINNER.

# **Options**

ADJUST THE CONTROLS, DISPLAY OPTIONS, AND AUDIO MIX.

# Downloadable Content

DOWNLOAD NEW CONTENT FROM XBOX LIVE®.

### Extras

ACCESS THE GAME CREDITS AND CROSS PROMOTIONS HERE.



# Game Screen



# health Meter

EVERY TIME YOU GET SHOT, STABBED, RUN OVER AND GENERALLY BEATEN, YOUR LIFE BAR WILL DEPLETE. HEALTH REGENERATES OVER TIME. IF THIS BAR COMPLETELY EMPTIES YOU HAVE BEEN SMOKED.

# Sprint Meter

WHEN YOU'VE GOT COPS ON YOUR TRAIL AND NO GETAWAY CAR IN SIGHT, SPRINTING MAY BE YOUR LAST CHANCE OF ESCAPE THE SPRINT METER REPLENISHES OVER TIME, BUT TRY TO KEEP IT FULL WHEN POSSIBLE; YOU NEVER KNOW WHEN YOU'LL NEED A QUICK ESCAPE ON FOOT.



### Respect

THE AMOUNT OF RESPECT YOU'VE EARNED IS TRACKED HERE. ONE FULL BAR ALLOWS YOU TO PLAY ONE MISSION OR STRONGHOLD.

## Potoriety

REFLECTS YOUR WANTED LEVEL WITH THE POLICE.
THE HIGHER YOUR NOTORIETY, THE MORE VIGILANT
THE POLICE MAY BE OF YOUR ACTIONS.

### Weapon

THIS SHOWS YOUR CURRENTLY SELECTED WEAPON AND REMAINING AMMO.

# Cash

THE AMOUNT OF MONEY YOU CURRENTLY HAVE.

### Homies

YOUR FOLLOWERS WILL BE REPRESENTED HERE, ALONG WITH THEIR HEALTH METERS.

### Reticule

TARGET UNSUSPECTING ENEMIES. THE RETICULE WILL CHANGE TO A GREEN X WHEN TARGETING ALLIES.

# Mini Map

ENEMIES ARE REPRESENTED BY RED DOTS, ALLIES WITH PURPLE ONES. IN MISSIONS, REQUIRED KILLS ARE MARKED BY A RED SQUARE, LOCATIONS TO TRAVEL TO ARE MARKED BY A BLUE SQUARE, AND CRITICAL ITEMS TO PICK UP OR DEFEND ARE MARKED BY A GREEN SQUARE. POINTS OF INTEREST ARE MARKED WITH A UNIQUE ICON.

Mission and Activity Info This lists the name of the mission or Activity you are currently on, and also tracks progress.

# Earning Respect

# Respect




RESPECT IS USED TO PLAY THROUGH MISSIONS AND STRONGHOLDS. RESPECT IS EARNED BY COMPLETING ACTIVITIES AND DIVERSIONS, AND BY KILLING RIVAL GANG MEMBERS.

# Style

BUYING NEW CLOTHES AND ITEMS FOR YOUR CRIB GIVES YOU STYLE POINTS. THE MORE STYLE POINTS YOU HAVE THE BIGGER YOUR RESPECT MULTIPLIER BECOMES.

NOTE: WEARING SPECIFIC CLOTHING IS NOT REQUIRED TO GET THE RESPECT BONUS. SIMPLY OWNING THE ITEMS IS ENOUGH.



# Diversions



DIVERSIONS ARE CASH AND RESPECT REWARDS
THAT ARE GIVEN TO YOU BY PLAYING THE GAME
CREATIVELY. EXPERIMENT WITH DIFFERENT MODES
OF COMBAT, DRIVING, AND INTERACTING WITH
YOUR ENVIRONMENT TO FIND ALL THE AVAILABLE
DIVERSIONS.

# Activities



# Crowd Control

EARN MONEY AS A BODYGUARD BY KEEPING OBNOXIOUS FANS AWAY FROM CELEBRITIES -- BY ANY MEANS NECESSARY.



## Demolition Derby

SMASH EVERYONE ELSE ON THE TRACK IN A
DEMOLITION DERBY. EARN MONEY AFTER EACH ROUND
TO BETTER EQUIP YOUR RIDE.

# Drug Crafficing

RIDE SHOTGUN AND PROTECT A DRUG DEALER AS THEY DRIVE OVER STILWATER AND MAKE DEALS WITH THEIR UNSAVORY CLIENTELE.

# Escort

YOU ARE THE PERSONAL DRIVER FOR A HIGH-CLASS HOOKER. YOUR JOB IS TO EVADE THE PAPARAZZI WHO WANT TO SNAP PHOTOS OF THE PEOPLE WHO ARE IN NEED OF HER SERVICES.

# Fight Club

STEP INTO THE RING AND JOIN THE MOST VIOLENT FIGHTS IN THE CITY. BRAWL YOUR WAY TO THE TOP TO EARN MONEY AND RESPECT.

# Fuzz

DRESS LIKE A COP, PICK UP YOUR CAMERAMAN, AND BECOME A REALITY TV STAR ON FUZZ, STILWATER'S #1 TV SHOW. STOP CRIME AS SENSATIONALLY AS POSSIBLE TO SCORE THE HIGHEST RATINGS IN TOWN.

# heli Assault

USE A DECOMMISSIONED ATTACK CHOPPER AND RAIN DEATH FROM ABOVE ON YOUR RIVALS.

# Crail Blazing



GIVE NEW MEANING TO THE TERM 'BURNOUT' WHILE WEARING A FLAME SUIT AS YOU DRIVE AROUND STILWATER ON A FOUR WHEELER. THE MORE DAMAGE YOU CREATE, THE MORE TIME YOU HAVE TO CAUSE SOME HEAVY-DUTY TROUBLE.

# Insurance Fraud

PLAY IN TRAFFIC FOR FUN AND PROFIT! FAKE AN INJURY AND TRY TO SCORE SOME FREE CASH.

### Mavhem 1

TAKE TO THE STREETS OF STILWATER AND GO ON A VIOLENT RAMPAGE. JUST THINK OF IT AS SLASH-AND BURN AGRICULTURE WITH MORE EXPLOSIONS.

# Septic Avenger

DEVALUE PROPERTY VALUE IN STILWATER AS YOU SPRAY THE CONTENTS OF A SEPTIC TRUCK ALL OVER TOWN. EVERYONE LOVES A NICE SHADE OF BROWN...

# Snatch

THIS IS HOW LIFE SHOULD BE. GO AROUND TOWN AND MURDER RIVAL PIMPS, RECRUIT THEIR HOS, AND BUILD UP A STABLE OF YOUR OWN.

# Caking Control





### Fists

SOMETIMES YOU HAVE TO LET YOUR FISTS DO THE TALKING. PRIMARY ATTACK AND ALTERNATE ATTACK ALLOW YOU TO THROW PUNCHES. YOU CAN ALSO HOLD EITHER BUTTON TO CHARGE THE ATTACK, RESULTING IN A MORE POWERFUL STRIKE PRESSING BOTH AND ATTACKS AT THE SAME TIME WILL BLOCK ENEMY ATTACKS. PERFORM DEADLY COMBOS BY ALTERNATING YOUR ATTACKS RAPIDLY.

# Weapons

You'll come across, or purchase, all kinds of guns and melee weapons in Stilwater. To pick up a weapon, simply walk over it. If you're carrying a weapon of a different type, hold a to swap them. Press to bring up the inventory and use the left stick to select a weapon. Pressing fires the gun, and performs a melee attack.

### **Uehicles**

ACQUIRING A NEW RIDE IS AS EASY TO STEPPING UP TO A CAR DOOR AND PRESSING . PRESS TO ACCELERATE, TO MOVE IN REVERSE, AND THE BUTTON TO USE THE HANDBRAKE. ANY CAR CAN BE STOLEN, THOUGH JACKING SOME VEHICLES WILL CAUSE THE COPS OR A RIVAL GANG TO BECOME AGGRESSIVE.



#### Items



SOMETIMES YOU JUST NEED A LITTLE BIT EXTRA TO MAKE IT THROUGH THE DAY OR A MISSION. THERE ARE FOOD AND LIQUOR STORES SCATTERED AROUND TOWN THAT OFFER A VARIETY OF EATS, DRINKS, AND SMOKES. CHOW DOWN ON SOME FOOD TO REFILL YOUR HEALTH QUICKLY.

# Navigating Stilwater



PRESS TO BRING UP A MAP OF STILWATER. AREAS THE SAINTS CONTROL ARE HIGHLIGHTED PURPLE IN THESE AREAS YOU CAN FIND GANG MEMBERS WHO YOU CAN RECRUIT TO AID YOU IN COMBAT. TO SET A GPS WAYPOINT, MOVE THE CURSOR TO WHERE YOU WANT TO TRAVEL AND PRESS A. A GREEN TRAIL WILL SHOW YOU THE ROUTE TO GET THERE.

# Map Icons

THERE'S PLENTY OF WAYS FOR YOU TO GAIN RESPECT IN STILWATER. TO HELP KEEP TRACK OF ALL THE ACTIVITIES YOU CAN PARTICIPATE IN AND WHERE TO FIND THEM. THE MAP WILL DISPLAY ICONS SHOWING WHERE CERTAIN ACTIVITIES CAN BE FOUND.

### BROCKERFOOD LOGO



GO TO THIS LOCATION TO START A BROTHERHOOD MISSION OR STRONGHOLD.

#### DEMO DERBY ICON



GO TO THIS LOCATION TO START THE DEMO DERBY ACTIVITY.

#### CRIB ICOD



GO TO THIS LOCATION TO GO TO YOUR CRIB. YOU CAN CHANGE CLOTHES, REPLAY MISSIONS, AND WATCH CUTSCENES AT YOUR CRIB.

#### DRUG CRAFFICKING ICON



GO TO THIS LOCATION TO START THE DRUG TRAFFICKING ACTIVITY.

### EROWD EODEROL IEOD



GO TO THIS LOCATION TO START THE CROWD CONTROL ACTIVITY.

#### ESCORT ICON



GO TO THIS LOCATION TO START THE ESCORT ACTIVITY.

#### FIGHT CLUB ICON



GO TO THIS LOCATION TO START THE FIGHT CLUB ACTIVITY.



GO TO THIS LOCATION TO START THE MAYHEM ACTIVITY.

RACING ICON

GO TO THIS LOCATION

TO START A RACE.

FUZZ ICON



GO TO THIS LOCATION TO START THE FUZZ ACTIVITY.

#### RECI ASSAUCE ICON



GO TO THIS LOCATION TO START THE HELI ASSAULT ACTIVITY.

#### RODID COGO



GO TO THIS LOCATION TO START A RONIN MISSION OR STRONGHOLD.

#### INSURANCE FRAUD ICON



GO TO THIS LOCATION TO START THE INSURANCE FRAUD ACTIVITY.

## SHIDES COGO



GO TO THIS LOCATION TO START A SAINTS MISSION OR STRONGHOLD.

# SEPCIE AVENGER IEON



GO TO THIS LOCATION TO START THE SEPTIC AVENGER ACTIVITY.

### SONS OF SAMEDI COGO



GO TO THIS LOCATION TO START A SONS OF SAMEDI MISSION OR STRONGHOLD.

# SNACCH ICON



GO TO THIS LOCATION
TO START THE SNATCH ACTIVITY.

# SCORE ICON



VISIT THIS LOCATION TO SHOP.

1	a.			
<u> </u>	10.7	Ma		
To the same				
			» P	
			<u> </u>	
		7 1		